Easter Celebrations






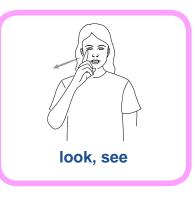










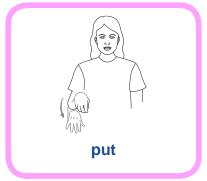
















Easter Celebrations

mine

Place dominant fist on chest.

celebrate

Crook index finger around thumb on both hands. Raise both hands and rotate wrists in circular motions.

have

Cup dominant hand, fingers spread, palm up. Drop hand while closing into a fist.

bag, basket

Hold dominant fist at waist height. Move formation up and down, twice (natural gesture - use mime to indicate carrying other types of bags e.g.: backpack, shoulder bag).

Easter

Extend dominant index and middle fingers and hold open non-dominant hand palm down in front of body. Draw an "X" with fingers of dominant hand on back of non-dominant hand.

yours, theirs

Dominant hand in fist, palm out. Move forward towards person.

eat

Close dominant fingertips onto ball of thumb. Tap formation on chin, twice.

look, see

Move dominant index finger forward from eye (natural gesture). *May use index and middle fingers slightly apart.

bunny, rabbit

Extend dominant index, middle fingers and thumb. Place tip of thumb onto temple and bend index and middle fingers forward and back, twice.

egg

Extend dominant index and middle finger and hold palm up. Tap fingers between middle and ring fingers of non-dominant fist, twice.

Let's go!

Hold flat dominant hand close to body, palm facing in. Swing hand out finishing with fingers forward. *With directionality.

find

Move dominant index finger forward from eye. Then spread dominant hand, palm up, and move hand up while closing fist.

put

Place dominant fingertips on ball of thumb, palm down, move forward opening hand and fingers. Move the sign to where you want to place the object.

chocolate

Fingerspell "C" with dominant index finger and thumb. Rest tip of thumb against cheek near mouth. Rock hand twice, thumb still in contact with cheek.

holiday

Open both hands with palms facing away from body - simultaneously move each hand in outwards circles twice.

Easter Celebrations

