

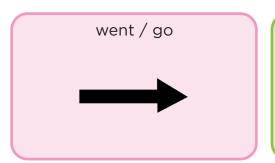
Jack and Jill

Picture Communication Symbols



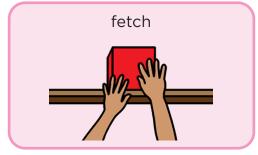


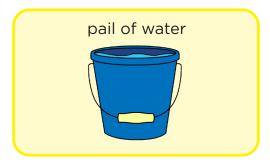




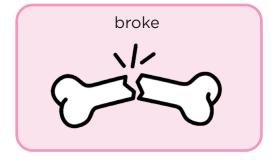


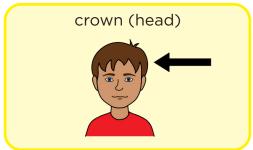




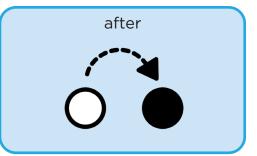


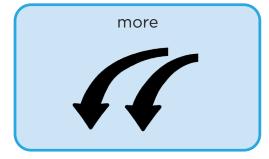














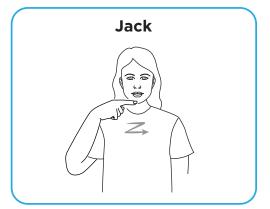


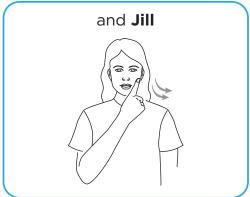


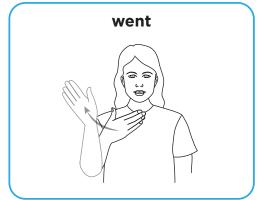
Jack and Jill

Key Word Sign



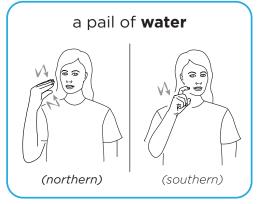


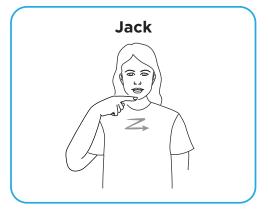






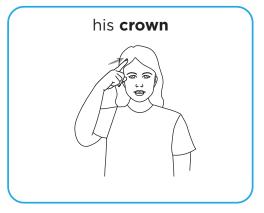


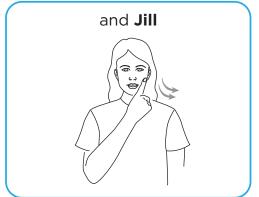














LYRICS

Jack and Jill went up the hill

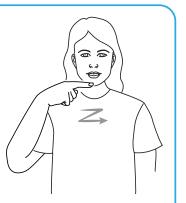
To fetch a pail of water

Jack fell down and broke his crown

And Jill came tumbling after.

JACK (boy)

Rub edge of extended dominant index finger forwards and backwards across chin, twice.




JILL (girl)

Extend dominant index finger, cross body and stroke non-dominant cheek with edge of finger, twice.



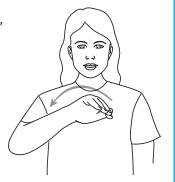
WENT (go)

Hold flat dominant hand close to body, palm facing in. Swing hand out finishing with fingers forward. *With directionality.



HILL

Cup dominant hand, fingers together and move in front of body in an arc from non-dominant to dominant side, drawing a hill.



FETCH (take)

Open dominant hand, palm down, in front of body. Simultaneously move dominant hand towards chest, palm down, while making a fist (natural gesture - mime the action).



WATER

NORTHERN (NSW, QLD) Hold dominant hand near face, palm facing mouth. Move fingertips of the dominant hand onto thumb, twice.



WATER

SOUTHERN
(VIC, SA, WA, NT, TAS)
Stroke edge of
extended crooked
dominant index
finger down
cheek, twice.




FELL

Place extended index and middle fingers on palm of nondominant hand. Turn dominant hand over. *May rest extended index and middle fingers on palm of non-dominant hand.



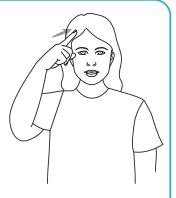
BROKE (break)

Place both fists together, palms down in front of body. Separate hands in a breaking action, moving fists up and apart.



CROWN (head)

(Natural gesture)
Touch top of head.



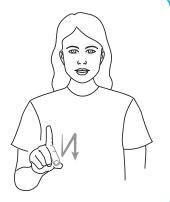
TUMBLING

(Natural gesture) Roll hands in a tumbling motion.



AFTER

NORTHERN (NSW, QLD) With dominant hand at chest height, extend index finger and thumb. Close index finger onto thumb, twice.



AFTER

SOUTHERN (VIC, SA, WA, NT, TAS) Crook dominant index finger around thumb. Flick thumb up.

